

Agenda

1. Chairman's Address Allan Brackin

2. CEO's Address Richard Mathews

3. Formal Business

Allan Brackin

- Financial Statements and Reports
- Resolution 1: Director's Remuneration Report
- Resolution 2: Re-election of Dr Ian Runge as Director
- Resolution 3: Increase in capacity to issue equity securities

5. Close Meeting





FY2015 Business Highlights

Software revenue now represents 58% of total revenue and as such Standard and Poor's changed RPM's GICS classification from "Commercial Services and Supplies - Industrial" to "Software and Services - Information Technology".

Software license sales grew 63% to \$15.9m including enterprise product sales of \$9.6m

Maintenance revenue grew 9% to \$13.7m

Advisory division achieved a positive contribution of \$0.9m despite very difficult trading conditions

GeoGAS made a \$1.3m contribution - up 21% on FY2014 despite lower revenues

The Company made 3 software source code acquisitions, released two new software products and increased the size of its software development team by 60%

The Company completed a 3 year employee downsizing programme at a total cost of \$4.8m for annual savings of \$14.8m

A 2 year office downsizing programme has now been completed at a total cost of \$6.2m (includes accelerated depreciation, lease incentives, onerous leases etc.) which achieved an annual savings of \$3.1m

The Company achieved an Operating Profit (before one-offs and tax) of \$0.3m (2014: loss \$4.4m)

On the 30th September 2015, the Company had \$22.4m cash in the bank and no debt

Revenue By Division

Net revenue up 3% to \$62.0m

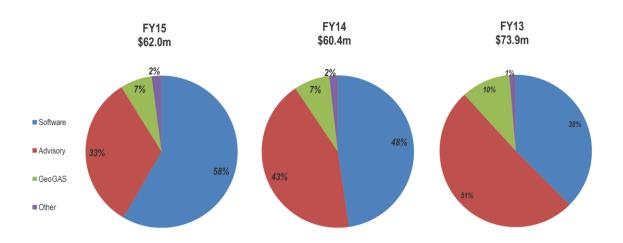
Software revenue up 26% to \$36.2m

- License sales up 63% to \$15.9m (best result in Company's history)
- Maintenance revenue up 9% to \$13.7m (best result in Company's history)

Advisory revenue down 22% to \$20.3m

GeoGAS revenue down 9% to \$4.2m

Software revenue now accounts for 58% of total revenue (2014: 48%, 2013: 38%)



Division	FY15	FY14	\$'var	%'var	FY13	\$'var	%'var
Software	36.2	28.8	7.4	26%	27.7	8.5	31%
Advisory	20.3	25.9	(5.6)	(22)%	37.5	(17.2)	(46)%
GeoGAS	4.2	4.6	(0.4)	(9)%	7.7	(3.5)	(45)%
Other	1.3	1.1	0.2	18%	1.0	0.3	30%
Net Operating Reven	ue 62.0	60.4	1.6	3%	73.9	(11.9)	(16)%

Software Division

Software revenue up 26% to \$36.2m

clicense sales up 63% to \$15.9m

New commodity solutions and simulation product sales up 4% to \$2.4m

New enterprise product sales up 554% to \$9.6m

Maintenance revenue up 9% to \$13.7m

Consulting revenue up 5% to \$7.7m

Increased operating investment

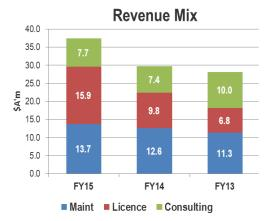
Professional enterprise sales staff

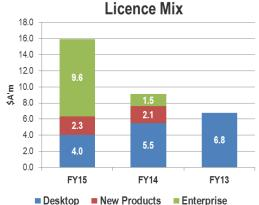
More hands-on customer interaction

60% increase in software development staff

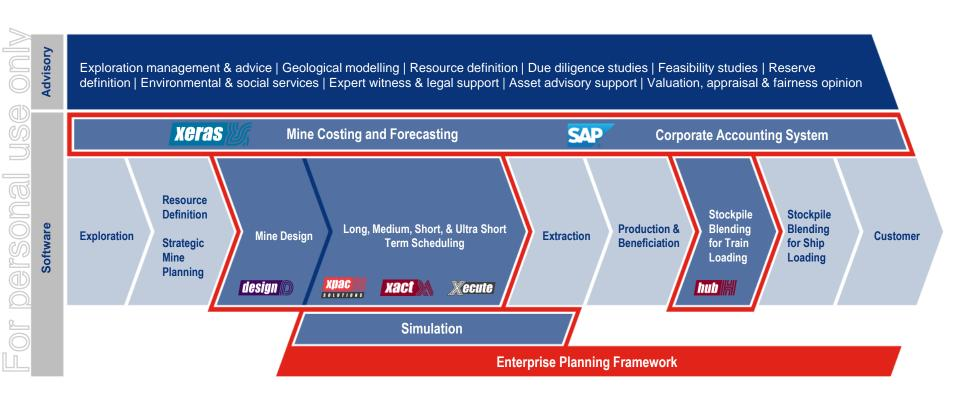
Contribution increased to \$9.2m (up 74%)

A\$'m	FY15	FY14	\$ Var	% Var	FY13
License	15.9	9.8	6.1	62%	6.8
Maintenance	13.7	12.6	1.1	9%	11.3
Consulting	7.7	7.3	0.4	5%	10.0
Direct expenses	(1.1)	(0.9)	(0.2)	27%	(0.4)
Software revenue	36.2	28.8	7.4	26 %	27.7
Operating expenses	(19.3)	(17.6)	(1.7)	10%	(19.1)
Gross Contribution	16.9	11.2	<i>5.7</i>	51%	8.6
Development Expenses	7.7	5.9	1.8	31%	5.9
Contribution	9.2	5.3	3.9	74%	2.7





Mining Value Chain - Where we fit



New Product Adoption - FY2015 only





















































GLENCORE





GLENCORE










Innovation







personal

XERAS Enterprise





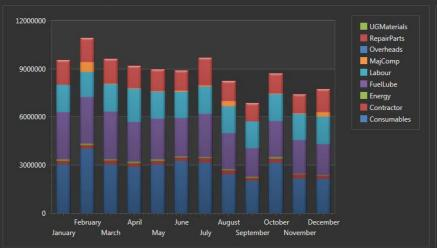


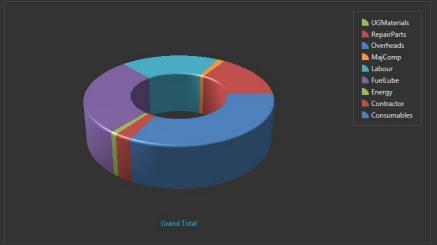






















...





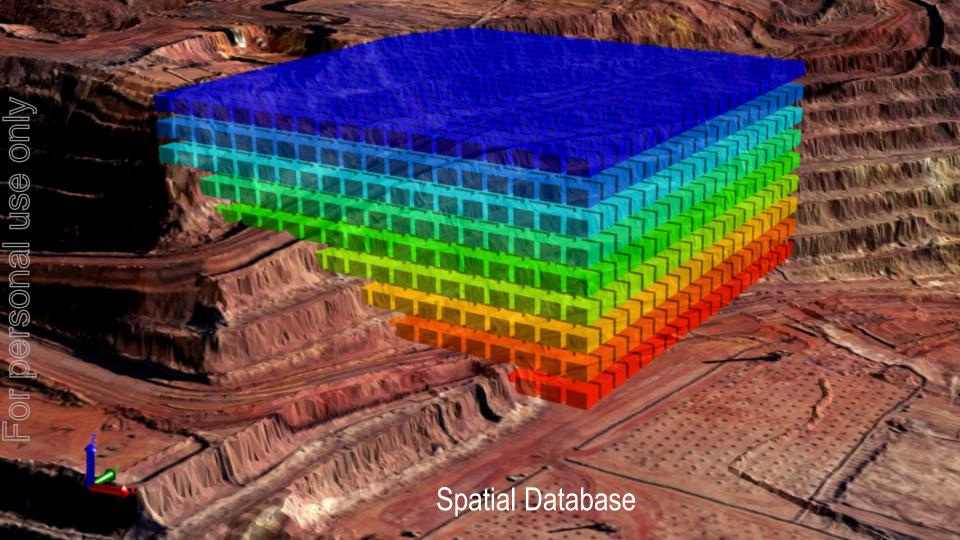
















Discussion on Financial Statements and Reports

Resolution 1: Remuneration Report

Resolution	Vote Type	Voted	%	% of all securities
Remuneration Report	For	114,055,669	99.16	64.20
	Against	91,800	0.08	0.05
	Open-Usable	461,813	0.4	0.26
	Board	451,813	0.39	0.25
	Non-Board	10,000	0.01	0.01
	Open-Cond	418,666	0.36	0.24
	Open Unusable	0	N/A	0.00
) L	Abstain	17,820	N/A	0.01
	Excluded	27,762,886	N/A	15.63

Resolution 2: Re-election of Dr Ian Runge as Non-Executive Director


Resolution	Vote Type	Voted	%	% of all securities
Re-elect Dr lan Runge	For	125,056,129	99.01	70.39
	Against	360,000	0.29	0.20
	Open-Usable	880,479	0.70	0.50
	Board	870,479	0.69	0.49
Q	Non-Board	10,000	0.01	0.01
	Open-Cond	0	0.00	0.00
	Open Unusable	0	N/A	0.00
	Abstain	16,512,046	N/A	9.29
	Excluded	0	N/A	0.00

Resolution 3: Increase in capacity to issue equity securities

	Resolution	Vote Type	Voted	%	% of all securities
	Additional capacity to issue equity securities	For	129,891,181	90.98	73.12
		Against	11,985,994	8.40	6.75
TO TO		Open-Usable	880,479	0.62	0.50
		Board	870,479	0.61	0.49
		Non-Board	10,000	0.01	0.01
		Open-Cond	0	0.00	0.00
		Open Unusable	0	N/A	0.00
		Abstain	51,000	N/A	0.03
		Excluded	0	N/A	0.00

Further Business & Close





DISCLAIMER

The material in this presentation is a summary of the results of RungePincockMinarco Limited (RPM) for the 12 months ended 30 June 2015 including historical financial information from prior year's results as announced to the market and an update on RPMs business, products, services and activities and is current at the date of preparation, 22 October 2015. Events (including changes to any of the data and information that RPM used in preparing this presentation) may have occurred since that date which may impact on the information contained in this presentation and make them unreliable. RPM is under no duty to update this presentation though it reserves the right to do so.

This presentation provides information in summary form only and is not intended to be complete. It is not intended to be relied upon as advice to investors or potential investors and does not take into account the investment objectives, financial situation or needs of any particular investor. Before making any investment decisions you should seek appropriate financial advice, which may take into account your particular investment needs, objectives and financial circumstances. Past performance is no guarantee of future performance.

No representation, express or implied, is made as to the fairness, accuracy, completeness or correctness of information contained in this presentation, including the accuracy, likelihood of achievement or reasonableness of any forecasts, prospects, returns or statements in relation to future matters contained in the presentation ("forward-looking statements"). Such forward-looking statements are by their nature subject to significant uncertainties and contingencies and are based on a number of estimates and assumptions that are subject to change (and in many cases are outside the control of RPM and its Directors and Officers) which may cause the actual results or performance of RPM to be materially different from any future results or performance expressed or implied by such forward-looking statements.

Due care and consideration should be undertaken when considering and analysing RPM's financial performance. All references to dollars are to Australian Dollars unless otherwise stated.

To the maximum extent permitted by law, neither RPM nor its related corporations, Directors, Officers, employees or agents, nor any other person, accepts any liability, including, without limitation, any liability arising from fault or negligence, for any loss arising from the use of this presentation or its contents or otherwise arising in connection with it.

This presentation should be read in conjunction with other publicly available material. Historical results and a description of the activities of RPM is available on our website, www.rpmglobal.com.

RungePincockMinarco and the RPM software products referenced in this presentation are trademarks of RungePincockMinarco Limited. The material in this presentation is the copyright of RungePincockMinarco Limited.